LEWIS HAMILTON PEREZ

SERGIO

FERNANDO ALONSO

VERSTAPPEN LECLERC

CHARLES

PURE, UNBRIDLED **TEXAS HORSEPOWER**

OFFICIAL MEDIA KIT





TABLE OF CONTENTS

GENERAL	1
INFORMATION	ı
TIMETABLE	2
CIRCUIT MAP	4
MAP TO MEDIA ACCREDITATION CENTER	5
ROUTE TO ACCREDITATION CENTER &	6
CIRCUIT OF THE AMERICAS	6
WELCOME TO CIRCUIT OF THE AMERICAS	7
ABOUT CIRCUIT OF THE AMERICAS	8
AUSTIN TRAVEL GUIDE	9
DINING SUGGESTIONS	10
NIGHTLIFE, SHOPPING, TOURISM & ACCOMMODATIONS	11
RIDESHARE INFORMATION	12
MEDIA SERVICES	13
KEY CONTACTS	14
OPENING HOURS & CREDENTIAL PICKUP	15
SHUTTLE SERVICES: ROUTE & TIMETABLE	16
RED ZONE MAP & TECH SERVICES	17
PRESS CONFERENCES	18
COTA TOWER & CONCERT INFORMATION	19
2023 FIA FORMULA 1 WORLD CHAMPIONSHIP STATISTICS	20
2023 RACE CALENDAR	21
2023 ENTRY LIST	22
2023 DRIVER STANDINGS	24
2023 CONSTRUCTOR STANDINGS	25
2023 STATISTICS: Pole Positions / Winners / Fastest Laps	26
CIRCUIT CHARACTERISTICS & RESULTS	27
RAHRAINI GRAND PRIX	28



2023 BAHRAIN GRAND PRIX RACE RESULTS	29
2023 SAUDI ARABIAN GRAND PRIX RACE RESULTS	31
2023 AUSTRALIAN GRAND PRIX RACE RESULTS	33
2023 AZERBAIJAN GRAND PRIX RACE RESULTS	35
2023 MIAMI GRAND PRIX RACE RESULTS	37
2023 MONACO GRAND PRIX RACE RESULTS	39
2023 SPANISH GRAND PRIX RACE RESULTS	41
2023 CANADIAN GRAND PRIX RACE RESULTS	43
2023 AUSTRIAN GRAND PRIX RACE RESULTS	45
2023 BRITISH GRAND PRIX RACE RESULTS	47
2023 HUNGARIAN GRAND PRIX RACE RESULTS	49
2023 BELGIAN GRAND PRIX RACE RESULTS	51
2023 DUTCH GRAND PRIX RACE RESULTS	53
2023 ITALIAN GRAND PRIX RACE RESULTS	55
2023 SINGAPORE GRAND PRIX RACE RESULTS	57
2023 JAPANESE GRAND PRIX RACE RESULTS	59
2023 QATAR GRAND PRIX RACE RESULTS	61
FORMULA 1 TEAM INFORMATION	67
ORACLE RED BULL RACING	68
MERCEDES AMG PETRONAS F1 TEAM	69
SCUDERIA FERRARI	70
ASTON MARTIN ARAMCO COGNIZANT F1 TEAM	71
MCLAREN F1 TEAM	72
BWT ALPINE F1 TEAM	73
WILLIAMS RACING	74
ALFA ROMEO	75
F1 TEAM STAKE	75
MONEYGRAM HAAS	76
F1 TEAM	76
SCUDERIA ALPHATAURI	77



GENERAL INFORMATION



TIMETABLE

THUR:	SDAY, C	OCTOBER 19	
09:00	11:45	FORMULA 1	TRACK OPEN TO F1 PASS HOLDERS
12:00	15:00	FORMULA 1	FIA/F1 SYSTEMS CHECK - TRACK ACCESS FOR FIA/F1 ONLY
13:30	14:35	FORMULA 1	PRESS CONFERENCE
13:45	14:00	FIA	TRACK INSPECTION
14:00	15:00	FIA	HIGH SPEED TRACK TEST
15:00	15:30	FORMULA 1	FORMULA 1 PIRELLI HOT LAPS
15:30	16:00	FORMULA 1	DREWBER ACTIVITY (HIGH SPEED)

FRIDAY	-	DED 30
		IBER /U

07	:37	SUNRISE	
08:55	09:10	FIA	TRACK INSPECTION & SAFETY TEST
09:30	10:00	F1 ACADEMY	FIRST PRACTICE SESSION
09:20	09:50	PORSCHE CARRERA CUP NORTH AMERICA	PRACTICE SESSION
10:15	10:45	MASTERS HISTORIC	PRACTICE SESSION
11:00	12:00	FIA	F1 CAR PRESENTATION ON PIT LANE
11:30	12:00	FORMULA 1	FORMULA 1 PIRELLI HOT LAPS
12:05	12:20	FIA	TRACK INSPECTION & F1 STEWARDS' FAMILIARIZATION
12:30	13:30	FORMULA 1	FIRST PRACTICE SESSION
13:55	14:35	F1 ACADEMY	SECOND PRACTICE SESSION
14:00	15:00	FORMULA 1	TEAMS' PRESS CONFERENCE
15:00	15:30	MASTERS HISTORIC	QUALIFYING SESSION
15:35	15:45	FIA	TRACK INSPECTION
16:00	17:00	FORMULA 1	QUALIFYING SESSION
17:00	17:30	FORMULA 1	PRESS CONFERENCE
17:30	17:45	F1 ACADEMY	FIRST QUALIFYING SESSION
17:55	18:10	F1 ACADEMY	SECOND QUALIFYING SESSION
18:30	19:30	FORMULA 1	DRIVERS' MEETING (PRESS CONF ROOM)

For more schedule details and track action, please visit circuitoftheamericas.com



18:51

SUNDAY, OCTOBER 22

13:48 13:49 FORMULA 1

14:00 16:00 FORMULA 1

18:50

SUNSET

SUNSET

SATURDAY, OCTOBER 21			
07	:37	SUNRISE	
08:00	08:15	FIA	TRACK INSPECTION & SAFETY TEST
08:35	09:05	PORSCHE CARRERA CUP NORTH AMERICA	QUALIFYING SESSION
09:45	10:20	F1 ACADEMY	FIRST RACE (12 LAPS, MAX 30 MINS + 1 LAP)
10:55	11:20	MASTERS HISTORIC	FIRST RACE (20 MINS + 1 LAP)
12:05	12:15	FIA	TRACK INSPECTION
12:30	13:14	FORMULA 1	SPRINT SHOOTOUT
13:25	13:45	FORMULA 1	FORMULA 1 PIRELLI HOT LAPS
14:00	14:10	PORSCHE CARRERA CUP NORTH AMERICA	GRID PROCEDURE
14:10	14:50	PORSCHE CARRERA CUP NORTH AMERICA	FIRST RACE (35 MINS + 1 LAP)
15:15	15:20	F1 ACADEMY	PIT LANE OPEN
15:30	15:55	F1 ACADEMY	SECOND RACE (8 LAPS, MAX 20 MINS +1 LAP)
16:10	16:20	FIA	TRACK INSPECTION
16:30	16:35	PIT LANE	PIT LANE OPEN
16:35	16:55	FORMULA 1	TRACK ACTIVITY
17:00	17:30	FORMULA 1	SPRINT (19 LAPS OR 60 MINS)
17:30	18:30	FORMULA 1	PRESS CONFERENCE

07:	:38	SUNRISE	
08:00	08:15	FIA	TRACK INSPECTION & SAFETY TEST
08:35	09:00	MASTERS HISTORIC	SECOND RACE (20 MINS + 1 LAP)
09:	:00	F1 CAR COVER SEALS REA	MOVED
09:40	10:15	F1 ACADEMY	THIRD RACE (12 LAPS, MAX 30 MINS + 1 LAP)
10:50	11.20	PORSCHE CARRERA	SECOND RACE (35 MINS + 1 LAP)
10.50	11.50	CUP NORTH AMERICA	יייייייייייייייייייייייייייייייייייייי
11:50	12:20	FORMULA 1	DRIVERS' PARADE
12:25	12:45	FORMULA 1	FORMULA 1 PIRELLI HOT LAPS
12:50	13:00	FIA	TRACK & MEDICAL INSPECTION
13:10	13:20	FORMULA 1	PIT LANE OPEN
13:46	13:48	FORMULA 1	NATIONAL ANTHEM
	08:00 08:35 09:40 10:50 11:50 12:25 12:50 13:10	08:35 09:00 09:00 10:15 10:50 11:30 11:50 12:20 12:25 12:45 12:50 13:00 13:10 13:20	08:00 08:15 FIA 08:35 09:00 MASTERS HISTORIC 09:00 F1 CAR COVER SEALS RED 09:40 10:15 F1 ACADEMY 10:50 11:30 PORSCHE CARRERA CUP NORTH AMERICA 11:50 12:20 FORMULA 1 12:25 12:45 FORMULA 1 12:50 13:00 FIA 13:10 13:20 FORMULA 1

For more schedule details and track action, please visit circuitoftheamericas.com

AIR DISPLAY

GRAND PRIX (56 LAPS OR 120 MINS)

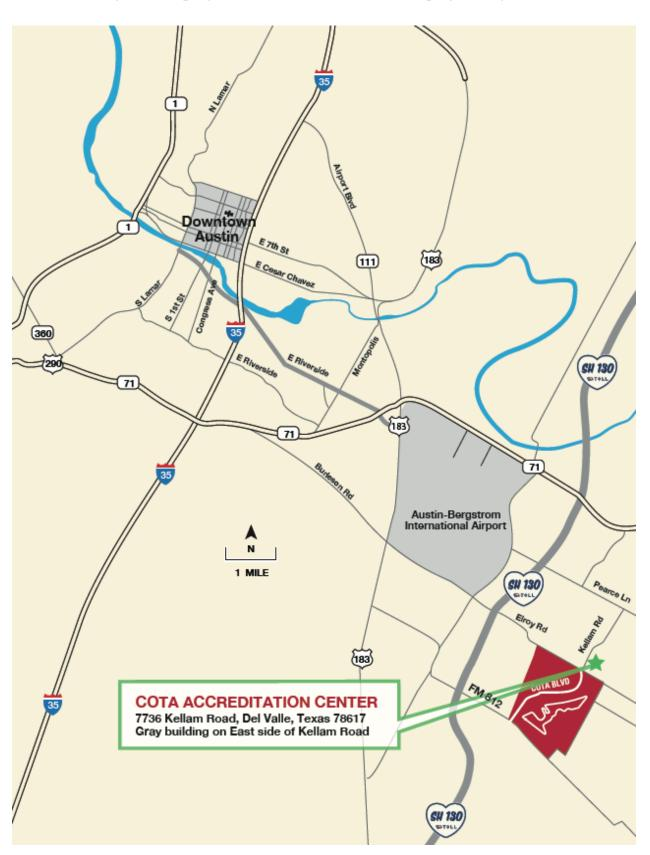


CIRCUIT MAP





MAP TO MEDIA ACCREDITATION CENTER

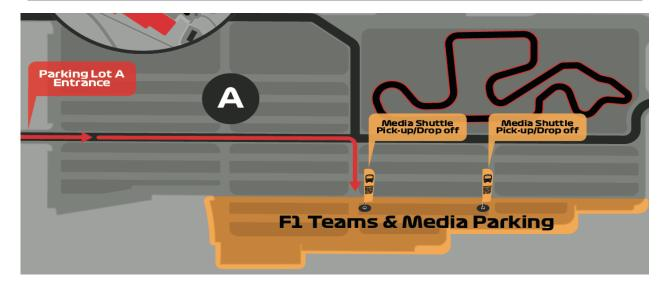




ROUTE TO ACCREDITATION CENTER & CIRCUIT OF THE AMERICAS

PLEASE NOTE: All media must always adhere to the FIA's Code of Conduct during the event. To pick up credentials, media guests must have electronically signed the Formula 1 Accreditation Waiver prior to arrival.

Media Accreditation Center (MAC) Address:	7736 Kellam Road Del Valle, TX 78617 [Located in Lot R at intersection of Kellam & Elroy]
From Downtown Austin to the MAC:	Follow 1-35 S/US-290 W and TX-71 E to Garfield. Exit and turn right down Kellam Road. The Media Accreditation Center will be on your left.
Distance from Austin Airport:	Distance to Circuit of The Americas from Austin- Bergstrom International Airport is 10 miles. Travel TX 71 or 45/130 Toll Road.
Once you have received your parking pass:	Circuit of The Americas (COTA) is located 15 miles southeast of downtown Austin and connected to the downtown area via TX-71, US-183 and the 45/130 toll road. From downtown Austin, take I-35 South to TX-71 East. Exit TX-71 at Burleson Road and continue until Highway 183. Go south on Highway 183 and make a left on FM 812. After passing beneath the 45/130 toll road, COTA will be on the left.
MAC to Lot A Parking:	Once you've received your credentials and parking pass, follow the "MEDIA PARKING" directional signage down COTA Boulevard to parking Lot A.





WELCOME TO CIRCUIT OF THE AMERICAS

Circuit of The Americas is THE premier destination for world-class motorsports and entertainment in the United States. Set on 1,200 acres in the rolling hills just outside downtown Austin, Circuit of The Americas has hosted the biggest names in racing, sports, music and even movies and television since 2012. At its heart is a 3.41-mile racetrack that was designed to challenge the world's most exacting competitors while providing a thrilling spectacle for audiences. The facility is truly a multi- purpose venue for unparalleled experiences.

The 20-turn, counter-clockwise circuit takes advantage of the naturally undulating landscape, including an intimidating 133-foot hill at Turn 1. Circuit of The Americas is the home of the Formula 1 United States Grand Prix, and has been for over a decade now, and is home to the only MotoGP race in the country – the Red Bull Grand Prix of The Americas. In addition, The Circuit currently hosts NASCAR, and the FIA World Endurance Championship, and has previously hosted ESPN's X Games, INDYCAR, IMSA WeatherTech SportsCar Championship, Pirelli World Challenge and more.

Nestled within the track is Germania Insurance Amphitheater, one of the largest outdoor amphitheaters in Central Texas with a seating capacity of 13,000 people. This unique treasure in the Live Music Capital of the World has hosted some of the biggest names in music and entertainment, including Texas icon Willie Nelson, Jimmy Buffett, KISS, Nine Inch Nails, Kanye West, Kenny Chesney, Drake, Maroon 5, Muse, One Republic, Kelly Clarkson, Odesza and more. When the Circuit needs to make room for a festival-like music experience, the Germania Insurance Super Stage takes performances to a new level. The Super Stage lawn has a capacity of 83,000 and has provided dancing room for fans to enjoy superstars such as Taylor Swift, Billy Joel, Metallica, Bruno Mars, Elton John, P!NK, Justin Timberlake, and many more. The Circuit also boasts the iconic 251-foot observation tower, at the center of the track, the all-new T11 Car Condos, a one-mile high-speed karting track, a 12-story starting grid view zip line ride and provides on-site premium RV park with 78 spaces and year-round operations.

Today, Circuit of The Americas has generated in excess of \$8 billion of economic impact to Central Texas through increased tourism and annual operations. The Circuit also continues to be a leader in environmental awareness and sustainability and has helped make advances in educational and scientific fields, including solar car technology, as well as racing and consumer automotive technology. Beyond these methods of giving, Circuit of The Americas contributes to its community through donations, monetary and in-kind, and volunteerism.

With plans for more world championship racing, new amenities, features and new events, Circuit of The Americas continues to set the stage for excitement for many years to come. For an experience as unique as Austin and a rush you'll never forget, come to Circuit of The Americas – where exhilaration happens.



ABOUT CIRCUIT OF THE AMERICAS

FOR MORE INFORMATION

Circuit of the Americas Website: www.TheCircuit.com

Germania Insurance Amphitheater: www.GermaniaAmp.com

FOLLOW CIRCUIT OF THE AMERICAS

Facebook:	Facebook.com/CircuitofTheAmericas
Twitter:	acota
Instagram:	acota_official
TikTok:	acota.official

CIRCUIT INFORMATION

First Grand Prix:	2012
Circuit Length:	3.41 miles (5.487 km)
Number of Laps:	56
Race Distance:	308.405 km
Lap Record:	1:32.029 - Valtteri Bottas (2019)
Capacity:	120,000
Architect:	Hermann Tilke
Tower Height:	251 feet (77 m)
Circuit Grounds:	1,500 acres



AUSTIN TRAVEL GUIDE

DINING SUGGESTIONS

FINE DINING

Lambert's Downtown Barbecue

401 W 2nd St,

Austin, TX 78701-3802 Phone: 1 (512) 494-

1500

Open for Lunch, Dinner, Brunch & Late Night Offers American, Southwestern & BBQ options

Uchi

801 South Lamar Blvd, Austin, TX 78704

Phone: 1 (512) 916-4808

Open for dinner sushi plus creative hot & cold

dishes

Truluck's Seafood

400 Colorado St, Austin, TX 78701-2919

Phone: 1 (512) 482-9000

Casual Elegant Dining - Open late for dinner & drinks Offers American, Seafood & Gluten Free

options

Vespaio

1610 S Congress Ave, Austin, TX 78704-

3522

Phone: 1 (512) 441-6100 Lunch, Dinner & Late Night

Offers Italian, Pizza and Mediterranean options

Odd Duck

1201 S Lamar Blvd, Austin, TX 78704

Phone: 1 (512) 433-6521

Upscale eatery doling out locally sourced New American chow & drinks in a contemporary setting

Eddie V's Prime Seafood

301 E. 5th Street. Austin, TX 78701

Phone: 1 (512) 472-1860 Open for dinner & late night

Offers American, Seafood & International Options

Perry's Steakhouse & Grille

114 W 7th St,

Austin, TX 78701-3000 Phone: 1 (512) 474-6300

Open late for dinner & drinks American Steakhouse, also offers gluten free options

III Forks Austin

111 Lavaca St,

Austin, TX 78701-3932 Phone: 1 (512) 474-1776

Fine Dining - Open late for dinner Offers American

& Steakhouse cuisine

CASUAL DINING

Matt's El Rancho

2613 Lamar Blvd, Austin, TX 78704 Phone: 1 (512) 462-9333

Open for lunch and dinner

Home Slice Pizza

1415 S. Congress Avenue, Austin, TX 78704 Phone: 1 (512) 444-7437 Open for lunch and dinner

South Congress Cafe

1600 S. Congress Avenue, Austin, TX 78704

Phone: 1 (512) 447-3905 Open for brunch, lunch and dinner

Franklin's Barbecue

900 E. 11th Street, Austin, TX 78704

Phone: 1 (512) 653-1187 Open for lunch and dinner



NIGHTLIFE, SHOPPING, TOURISM & ACCOMMODATIONS

SHOPPING & TOURISM

San Marcos Premium Outlets

3939 S Interstate 35, San Marcos, TX

78666

Phone: 1(512)396-2201

South Congress Shopping Area

Various shops located along South Congress Ave past Riverside Drive

The Texas Capitol

1100 Congress Ave, Austin, TX, 78701 Phone: 1(512) 463 -4630

www.tspb.texas.gov

Bat Bridge

Lady Bird Lake on Congress Ave Bridge www.batcon.org The Domain

11410 Century Oaks Terrace, Austin, TX 78758

Phone: 1(512) 795-4230

The Arboretum

10000 Research Blvd, Austin, TX 78759 Phone:

1(512)338-4437

Bob Bullock Texas History Museum

1800 Congress Avenue, Austin, TX 78701 Phone: 1

(512) 936-8746

www.the storyoftexas.com

Zilker Park

2100 Barton Springs Rd, Austin, TX 78704 www.austintexas.gov/department/zilker-

metropolitan-park

EXPERIENCE LIVE MUSIC

-The White Horse -The Continental Club

-The Elephant Room

-Broken Spoke

-Hotel Vegas

AUSTIN NIGHTLIFE SUGGESTIONS

Rainey Street Area

-Bangers

-Unbarlievable

-Lucille

-Augustine -Lustre Pearl 6th Street

-Buford's

-Bees Knees

-Rustic Tap

-Dogwood

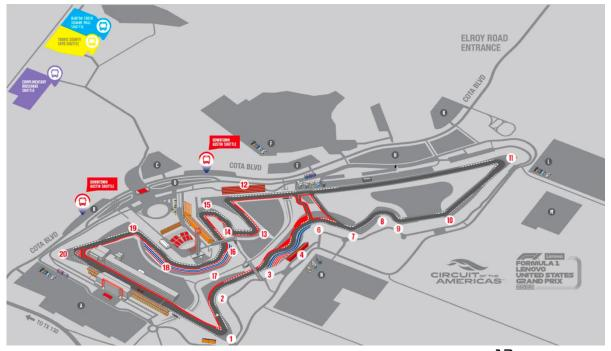
-Pete's Dueling Bar

-Greenlight Social



RIDESHARE INFORMATION

Rideshare Disclaimer:	Similarly, rideshare (Uber, Lyft, etc) services will operate out of the Del Valle High School parking lot and can only be accessed by a COTA shuttle (complimentary 3.5-mile ride). To ensure a successful transit experience, rideshare vehicles will not be permitted on McAngus Road or COTA Blvd during race weekend. Please be sure to board the vans labeled MEDIA SHUTTLE and not the regular COTA Shuttle.
If using Rideshare on Wednesday or Thursday:	Rideshare (Uber, Lyft etc.) may enter COTA Blvd on Wednesday and Thursday of race week. Drivers may take you to the Media Accreditation Center (MAC) to pick up credentials and then to Lot A, where you may take a shuttle to the Paddock/Media Center.
If using Rideshare on Friday, Saturday or Sunday:	Rideshare will drop you at the Del Valle High School Parking Lot. Media Shuttles will take you to the Media Accreditation Center (MAC) or Paddock/Media Center. Please be sure to specify which location you would like to be shuttled to.
Media Shuttle Operating Hours:	See shuttle operating hours timetable and information on pg. 16.
Assistance Line:	If you are in need of assistance or have waited more than 10 minutes for a shuttle, please call the media center reception desk at 1 (512) 655-6516.





MEDIA SERVICES

KEY CONTACTS

FIA CONTACTS

FIA F1 Head of Communications

Tom Wood

twoodafia.com

Senior Formula One Communications

Officer

Roman de Lauw rdelauwafia.com

MEDIA CENTER CONTACTS

National Press Officer Catherine Land

Catherine.Landathecircuit.com

National Press Officer Assistant Egbert Thamm

Egbert.Thammaoutlook.de

Media Center Reception Desk 1 (512) 655-6516

Media Center Reception Management Becki Reed & Ali Alcantara

MEDIA ACCREDITATION CENTER CONTACTS

Media Accreditation Center 1 (512) 655-6257

Renet Presas

Media Accreditation Center Manager
Renet.Presasathecircuit.com



OPENING HOURS & CREDENTIAL PICKUP

MEDIA CENTER

Location	The Media Center is located in the Paddock in Building K	
Opening Hours	Wednesday, October 19	02:00 PM - 06:00 PM
	Thursday, October 20	09:00 AM - 08:00 PM
	Friday, October 21	07:00 AM - 11:00 PM
	Saturday, October 22	07:00 AM - 11:00 PM
	Sunday, October 23	07:00 AM - LATE*
	*Until the last journalist leaves	

MEDIA ACCREDITATION CENTER

Location	The Media Accreditation Center is located at 7736 Kellam Road, Del Valle, TX 78617								
Opening Hours	Wednesday, October 19	09:00 AM - 06:00 PM (FIA Media from 2:00 PM)							
	Thursday, October 20	08:00 AM - 06:00 PM							
	Friday, October 21	08:00 AM - 04:00 PM							
	Saturday, October 22	08:00 AM - 02:00 PM							
	Sunday, October 23	08:00 AM - 01:00 PM (Nat'l Media & F1 Guests only)							

MEDIA CREDENTIAL PICKUP

ı		Each accredited representative must sign release
	To pick up	forms and show photo ID to pick up their credential.
	credentials:	Media representatives are not permitted to pick up
l		credentials en masse.

Please note: Representatives must pick up credentials and parking passes at the MAC **before parking** at the circuit.



SHUTTLE SERVICES: ROUTE & TIMETABLE

MEDIA SHUTTLES

Route	Media Shuttles operate between the Rideshare Lot, Lot A and the Media Center during Media Center operating hours. *Service is subject to change								
	Wednesday, October 18	09:00 AM - 06:00 PM							
	Thursday, October 19	09:00 AM - 08:00 PM							
Operating Hours	Friday, October 20	07:00 AM - 11:00 PM							
	Saturday, October 21	07:00 AM - 11:00 PM							
	Sunday, October 22	07:00 AM - LATE*							
Notice	Nedia Accreditation Center d. Media guests must pick orking passes at the MAC uit.								

PHOTOGRAPHER SHUTTLES

Route	A photographer service is provided nonstop during practice sessions and races to photo windows along the inner and outer service road.
Operating Hours	Photo shuttles will begin running 30 minutes prior to all ontrack activity, during track activity, and will continue running for 30 minutes after all on-track activity on Friday, Saturday and Sunday.
Notice	The photographer shuttle schedule is subject to change. Please be sure to check the notice board located within the media center for the latest transportation information. Photographers must have appropriate accreditation to use this service.
Photographer's Tower	The Photographer's Tower is a large platform located outside of Turn 1. Please refer to the map on the official notice board in the photographer's area for information on the photographer's tower. Please be courteous of others while using this service.
Crossing the Track	Crossing the track is NOT permitted. Any media caught on surveillance crossing the track will be removed of their credentials and required to leave.



RED ZONE MAP & TECH SERVICES

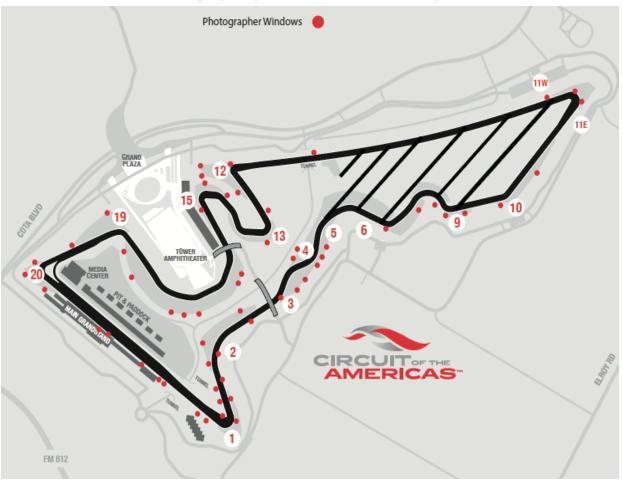


Photo Windows	Please refer to the map above, which indicates the location of photo windows along the inner and outer trackside service roads.
Electrical Power	United States spec power (110v, 60hz) is available at each workstation in the media center. Universal power adapters are available at the reception area, first come first served.
Internet	WIFI is FREE . Circuit of The Americas offers free high- speed broadband internet connections. No password is required to access WIFI.



PRESS CONFERENCES

The Media Center will host four official Fédération Internationale de l'Automobile (FIA) press conferences during the race weekend. There will be a press conference on each of the four days of the event. All press conferences will follow a hybrid format, taking place in the press conference room with virtual access via zoom.

Thursday, 13:30-14:35:

Press Conference with 10 drivers in two groups of five drivers for 30 minutes each group with a five-minute break in between. The remaining 10 drivers not in attendance at the Press Conference will take part in the TV Pen only, in two groups of five.

Friday, 14:00-14:35:

Press Conference for four team personalities for 30 minutes per group.

Friday, following the Qualifying session:

TV parc fermé interviews with the top three drivers of the qualifying session. (Transmitted into the Media Center).

Friday, after the TV parc fermé interviews:

Post-Qualifying Press Conference with the top three drivers of the qualifying session followed by TV Pen interviews.

Saturday, Post-Sprint Race:

Post-Sprint Press Conference with the top three drivers of the sprint race followed by TV pen interviews.

Sunday, following the race:

TV parc fermé interviews with the top three finishing drivers. (Transmitted into the Media Center) followed by Podium Ceremonies.

Sunday, after the Podium Ceremonies:

Top three drivers will go to the TV Pen followed by the Post-Race Press Conference.

* Photographers are kindly requested to use the platform in the back of the Press Conference Room that has been provided or shoot from the designated areas at the side*



COTA TOWER & CONCERT INFORMATION

TOWER ACCESS

Credentialed media will be allowed FREE access to the observation deck at the Tower ONLY during the below hours of observation.									
Thursday, October 19	CLOSED								
Friday, October 20	08:00 AM - 09:30 AM 02:30 PM - 06:30 PM								
Saturday, October 21	12:30 PM - 05:30 PM								
Sunday, October 22	08:00 AM - 10:30 AM 12:00 PM - 01:00 PM 02:00 PM - 06:00 PM								

^{*}Media tower hours are subject to change without notice. The number of people permitted at the tower may be restricted.

CONCERT INFORMATION

Friday, October 20	Performing on the
KILLERS	Germania Insurance Super Stage
Saturday, October 21	Performing on the
QUEEN	Germania Insurance Super Stage

^{*}Media representatives must present their media credential to receive GA access

*The Super Stage is located on the back straight in-between Turns 11 & 12

*Transportation to the Super Stage will be provided, however we cannot guarantee

return transportation to the media center due to crowd egress.

2023 FIA FORMULA 1 WORLD CHAMPIONSHIP STATISTICS



Official Formula 1° Media Kit

2023 RACE CALENDAR

05 Mar	Gulf Air Bahrain Grand Prix	Bahrain
19 Mar	STC Saudi Arabian Grand Prix	Saudi Arabia
02 Apr	Rolex Australian Grand Prix	Australia
30 Apr	Azerbaijan Grand Prix	Azerbaijan
07 May	Crypto.com Miami Grand Prix	United States
21 May	Qatar Airways Gran Premio Del Made in Italy E Dell'Emilia-Romgna	ltaly
28 May	Grand Prix De Monaco	Monaco
04 Jun	AWS Gran Premio De España	Spain
18 Jun	Pirelli Grand Prix du Canada	Canada
O2 Jul	Rolex Grosser Preis Von Österreich	Austria
09 Jul	Aramco British Grand Prix	Great Britain
23 Jul	Qatar Airways Hungarian Grand Prix	Hungary
30 Jul	MSC Cruises Belgian Grand Prix	Belgium
27 Aug	Heineken Dutch Grand Prix	Netherlands
03 Sep	Pirelli Gran Premio D'Italia	ltaly
17 Sep	Singapore Airlines Singapore Grand Prix	Singapore
24 Sep	Lenovo Japanese Grand Prix	Japan
08 Oct	Qatar Airways Qatar Grand Prix	Qatar
22 Oct	Lenovo United States Grand Prix	Austin, Texas, USA
29 Oct	Gran Premio de la Ciudad de México	Mexico
05 Nov	Rolex Grande Prêmio De São Paulo	Brazil
18 Nov	Heineken Silver Las Vegas Grand Prix	United States
26 Nov	Etihad Airways Abu Dhabi Grand Prix	Abu Dhabi



2023 ENTRY LIST

NO.	DRIVER	TEAM
1	Max Verstappen	Oracle Red Bull Racing
11	Sergio Perez Mendoza	Oracle Red Bull Racing
16	Charles Leclerc	Scuderia Ferrari
55	Carlos Sainz	Scuderia Ferrari
63	George Russell	Mercedes-AMG PETRONAS Formula One Team
44	Lewis Hamilton	Mercedes-AMG PETRONAS Formula One Team
31	Esteban Ocon	BWT Alpine F1 Team
10	Pierre Gasly	BWT Alpine F1 Team
81	Oscar Piastri	McLaren Formula 1 Team
4	Lando Norris	McLaren Formula 1 Team
77	Valtteri Bottas	Alfa Romeo F1 Team Kick
24	Zhou Guanyu	Alfa Romeo F1 Team Kick
18	Lance Stroll	Aston Martin Aramco Cognizant Formula One Team
14	Fernando Alonso	Aston Martin Aramco Cognizant Formula One Team
20	Kevin Magnussen	MoneyGram Haas F1 Team
27	Nico Hülkenberg	MoneyGram Haas F1 Team
3	Daniel Ricciardo	Scuderia AlphaTauri
22	Yuki Tsunoda	Scuderia AlphaTauri
23	Alexander Albon	Williams Racing
2	Logan Sargeant	Williams Racing
3 22 23	Daniel Ricciardo Yuki Tsunoda Alexander Albon	Scuderia AlphaTauri Scuderia AlphaTauri Williams Racing

2023 DRIVER STANDINGS

DRIVER	BHR	SAU	AUS	AZE	MIA	ITA	MCO	ESP	CAN	AUT	GBR	NOH	BEL	NLD	ITA	SGP	JPN	QAT	total
VER	25	19	25	24	26		25	26	25	34	26	26	33	25	25	10	26	33	433
PER	18	25	11	33	18			12	9	22	8	15	18	12	18	4		1	224
HAM	10	10	18	10	8		13	18	15	4	15	12	15	8	8	16	10	4	194
ALO	15	15	15	15	15		18	6	18	14	6	2	10	19	2		4	9	194
SAI	12	8		14	10		4	10	10	14	1	4	5	10	15	25	8	3	153
LEC		6		22	6		8		12	18	2	6	19		12	12	12	10	145
NOR			8	2			2			12	18	18	9	6	4	18	18	21	136
RUS	6	12		10	12		10	15	1	7	10	8	9		10		6	17	132
PIA		ı	4	I			1		I	I	12	10	7	2		6	15	26	83
STR	8	-	12	7				8	2	7		1	2						47
GAS	2	2		-	4		6	1	I	1			6	15		8	1	I	46
OCO		4		1	2		15	4	4	2			4	ı			2	6	44
ALB	1	-							6		4			4	6			2	23
вот	4	ı		-					1	-					1			4	10
HUL		-	6						-	3									9
ZHO		-						2	-	-								2	6
TSU			1	1									ı						3
MAG		1			1				-							1			3
LAW																2			2
SAR																			0
DEV				-					-										0
RIC																			0

2023 CONSTRUCTOR STANDINGS

CONSTRUCTOR	BHR	SAU	AUS	AZE	MIA	ΙΤΑ	MCO	ESP	CAN	AUT	GBR	HUN	BEL	NLD	ПА	SGP	NAC	QAT	total
Red Bull	43	44	36	57	44		25	38	34	56	34	41	51	37	43	14	26	34	657
Mercedes	16	22	18	20	20		23	33	15	11	25	20	24	8	18	16	16	21	326
Ferrari	12	14		36	16		12	10	22	32	3	10	24	10	27	37	20	13	298
Aston Martin	23	15	27	22	15		18	14	20	21	6	3	12	19	2		4	9	230
McLaren			12	2			3			12	30	28	16	8	4	24	33	47	219
Alpine	2	6			6		21	5	4	3			10	16		8	3	6	90
Williams	1								6		4			4	6			2	23
Alfa Romeo	4		2					2	1		1		1		1			6	16
Haas		1	6		1					3	-1		-1			1			12
AlphaTauri			1	1									1			2			5

2023 STATISTICS: Pole Positions / Winners / Fastest Laps

GRAND PRIX	POLE POSITION	FASTEST LAP	WINNER
BAHRAIN	Max Verstappen	Zhou Guanyu	Max Verstappen
SAUDI ARABIA	Sergio Perez	Max Verstappen	Sergio Perez
AUSTRALIA	Max Verstappen	Sergio Perez	Max Verstappen
AZERBAIJAN	Charles Leclerc	George Russell	Sergio Perez
MIAMI	Sergio Perez	Max Verstappen	Max Verstappen
MONACO	Max Verstappen	Lewis Hamilton	Max Verstappen
SPAIN	Max Verstappen	Max Verstappen	Max Verstappen
CANADA	Max Verstappen	Sergio Perez	Max Verstappen
AUSTRIA	Max Verstappen	Max Verstappen	Max Verstappen
GREAT BRITAIN	Max Verstappen	Max Verstappen	Max Verstappen
HUNGARY	Lewis Hamilton	Max Verstappen	Max Verstappen
BELGIUM	Charles Leclerc	Lewis Hamilton	Max Verstappen
NETHERLANDS	Max Verstappen	Fernando Alonso	Max Verstappen
ITALY	Carlos Sainz Jr.	Oscar Piastri	Max Verstappen
SINGPORE	Carlos Sainz Jr.	Lewis Hamilton	Carlos Sainz Jr.
JAPAN	Max Verstappen	Max Verstappen	Max Verstappen
QATAR	Max Verstappen	Max Verstappen	Max Verstappen

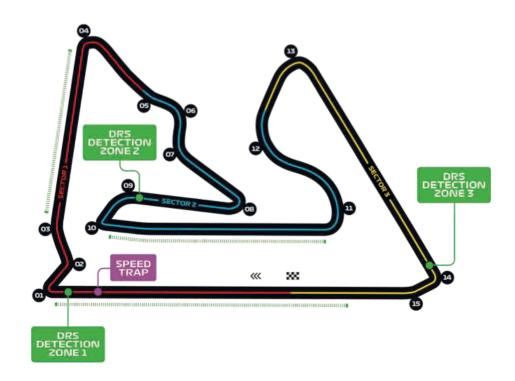


CIRCUIT CHARACTERISTICS & RESULTS



BAHRAIN GRAND PRIX

Date	Mar 05	Race Distance	308.238 km
Circuit Length	5.412 km	Number of Laps	57



You can usually expect great racing and decent amounts of overtaking in Bahrain, while the drivers have to contend with wind, racing under floodlights and the difficulty of finding a decent set-up with the wide temperature fluctuations between sessions. The track's most challenging point is the tight, downhill, off-camber Turn 10 left-hander, while the fast run through Turn 12 is another highlight, allowing the racers to really feel their cars coming alive.

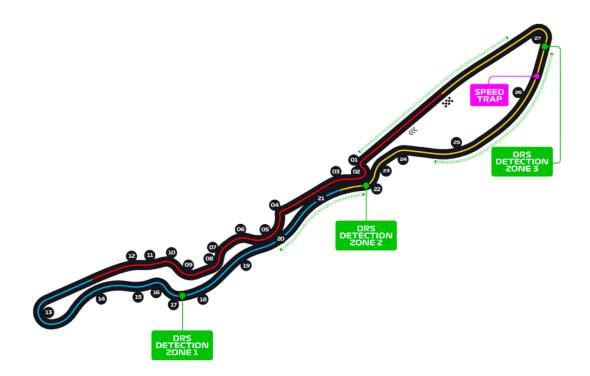
2023 BAHRAIN GRAND PRIX RACE RESULTS

POS	DRIVER	TEAM	TIME/RETIRED
ı	Max Verstappen	Red Bull	1:33:56.736
2	Sergio Perez	Red Bull	+11.987
3	Fernando Alonso	Aston Martin	+38.637
4	Carlos Sainz	Ferrari	+48.052
5	Lewis Hamilton	Mercedes	+50.977
6	Lance Stroll	Aston Martin	+54.502
7	George Russell	Mercedes	+55.873
8	Valtteri Bottas	Alfa Romeo	+1:12.647
9	Pierre Gasly	Alpine	+1:13.753
10	Alexander Albon	Williams	+1:29.774
11	Yuki Tsunoda	AlphaTauri	+1:30.870
12	Logan Sargeant	Williams	+1 Lap
13	Kevin Magnussen	Haas	+1 Lap
14	Nyck de Vries	AlphaTauri	+1 Lap
15	Nico Hülkenberg	Haas	+1 Lap
16	Zhou Guanyu	Alfa Romeo	+1 Lap
17	Lando Norris	McLaren	+1:03.829
RET	Esteban Ocon	Alpine	
RET	Charles Leclerc	Ferrari	
RET	Oscar Piastri	McLaren	
Pole	Position	Verstappen	1:29.708
Fast	est Lap	Guanyu	1:33.996



SAUDI ARABIAN GRAND PRIX

Date	Mar 19	Race Distance	308.450 km
Circuit Length	6.174 km	Number of Laps	50



The Saudi Arabian Grand Prix promises a sun-soaked festival of Formula 1, located on an idyllic stretch of the Kingdom's coastline. The on-track action is stunning, as the drivers get to grips with this rapid street track, while Jeddah itself comes alive as the city revels in hosting the F1 circus.

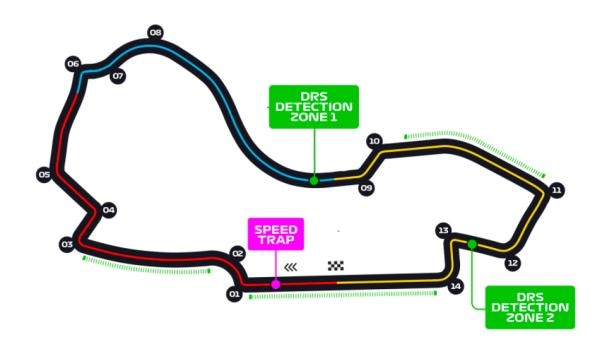
2023 SAUDI ARABIAN GRAND PRIX RACE RESULTS

POS	DRIVER	TEAM	TIME/RETIRED
1	Sergio Perez	Red Bull	1:21:14.894
2	Max Verstappen	Red Bull	+5.355
3	Fernando Alonso	Aston Martin	+20.728
4	George Russell	Mercedes	+25.866
5	Lewis Hamilton	Mercedes	+31.065
6	Carlos Sainz	Ferrari	+35.876
7	Charles Leclerc	Ferrari	+43.162
8	Esteban Ocon	Alpine	+52.832
9	Pierre Gasly	Alpine	+54.747
10	Kevin Magnussen	Haas	+1:04.826
11	Yuki Tsunoda	AlphaTauri	+1:07.494
12	Nico Hülkenberg	Haas	+1:10.588
13	Zhou Guanyu	Alfa Romeo	+1:16.060
14	Nyck de Vries	AlphaTauri	+1:17.478
15	Oscar Piastri	McLaren	+1:25.021
16	Logan Sargeant	Williams	+1:26.293
17	Lando Norris	McLaren	+1:26.445
18	Valtteri Bottas	Alfa Romeo	+1 Lap
RET	Alexander Albon	Williams	
RET	Lance Stroll	Aston Martin	
Pole	Position	Perez	1:28.265
Fast	est Lap	Verstappen	1:31.906



AUSTRALIAN GRAND PRIX

Date	Apr 02	Race Distance	307.574 km
Circuit Length	5.303 km	Number of Laps	58



Often found on lists of the world's best cities, Melbourne is a blast all year round - and it only gets better when Formula 1 rolls into town. There are bars and restaurants aplenty, you're right by the beach, while the race's appearance at the start of Australia's autumn means the temperatures should be peachy.

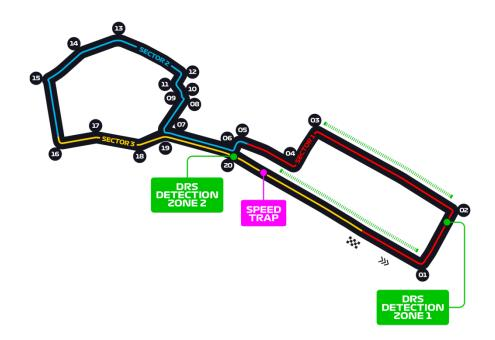
2023 AUSTRALIAN GRAND PRIX RACE RESULTS

POS	DRIVER	TEAM	TIME/RETIRED
1	Max Verstappen	Red Bull	2:32:38.371
2	Lewis Hamilton	Mercedes	+0.179
3	Fernando Alonso	Aston Martin	+0.769
4	Lance Stroll	Aston Martin	+3.082
5	Sergio Perez	Red Bull	+3.320
6	Lando Norris	McLaren	+3.701
7	Nico Hülkenberg	Haas	+4.939
8	Oscar Piastri	McLaren	+5.382
9	Zhou Guanyu	Alfa Romeo	+5.713
10	Yuki Tsunoda	AlphaTauri	+6.052
11	Valtteri Bottas	Alfa Romeo	+6.513
12	Carlos Sainz	Ferrari	+6.594
13	Pierre Gasly	Alpine Renault	
14	Esteban Ocon	Alpine Renault	
15	Nyck de Vries	AlphaTauri	
16	Logan Sargeant	Williams	
17	Kevin Magnussen	Haas	
RET	George Russell	Mercedes	
RET	Alexander Albon	Williams	
RET	Charles Leclerc	Ferrari	
Pole	Position	Verstappen	1:16.732
Fast	est Lap	Perez	1:20.235



AZERBAIJAN GRAND PRIX

Date	Apr 30	Race Distance	306.049 km
Circuit Length	6.003 km	Number of Laps	51



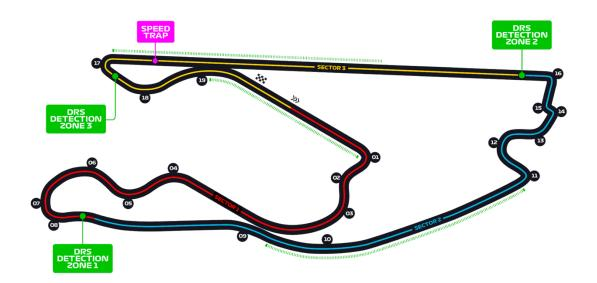
As with all city tracks, spectating at the Azerbaijan Grand Prix means that you're right in the middle of the action when the cars get put back in their boxes. Baku itself is a buzzing city, while food is a key part of Azerbaijan's culture, incorporating elements of Turkish and Middle Eastern cuisine - so eat up!

2023 AZERBAIJAN GRAND PRIX RACE RESULTS

POS	DRIVER	TEAM	TIME/RETIRED
1	Sergio Perez	Red Bull	33:17.667
2	Charles Leclerc	Ferrari	+4.463
3	Max Verstappen	Red Bull	+5.065
4	George Russell	Mercedes	+8.532
5	Carlos Sainz	Ferrari	+10.388
6	Fernando Alonso	Aston Martin	+11.613
7	Lewis Hamilton	Mercedes	+16.503
8	Lance Stroll	Aston Martin	+18.417
9	Alexander Albon	Williams	+21.757
10	Oscar Piastri	McLaren	+22.851
11	Kevin Magnussen	Haas	+27.990
12	Zhou Guznyu	Alfa Romeo	+34.602
13	Pierre Gasly	Alpine	+36.918
14	Nyck de Vries	AlphaTauri	+41.626
15	Nico Hülkenberg	Haas	+48.587
16	Valtteri Bottas	Alfa Romeo	+49.917
17	Lando Norris	McLaren	+51.104
18	Esteban Ocon	Alpine	+1:00.621
RET	Yuki Tsunoda	AlphaTauri	
WD	Logan Sargeant	Williams	Withdrew
Pole	Position	Leclerc	1:40.203
Fast	est Lap	Perez	1:43.616

MIAMI GRAND PRIX

Date	May 07	Race Distance	308.326 km
Circuit Length	5.412 km	Number of Laps	57



The Hard Rock Stadium knows how to put on a show - it has hosted six Super Bowls, two Baseball World Series and numerous rock concerts. Put it at the heart of a track designed to encourage close racing while meeting the highest safety standards and you have a sure-fire winner for spectators. Then there's Miami itself - famed for its sandy beaches, art deco vibe, vibrant multiculturalism, and rich sporting heritage, it's an essential destination for those visiting the Sunshine State.

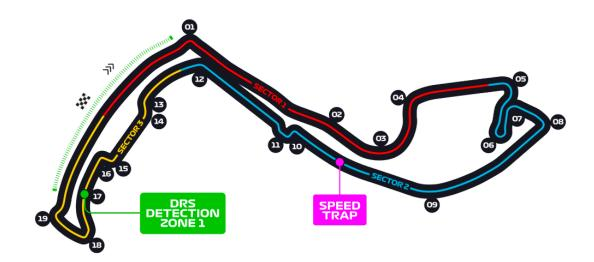
2023 MIAMI GRAND PRIX RACE RESULTS

POS	DRIVER	TEAM	TIME/RETIRED
ı	Max Verstappen	Red Bull	1:27:38.241
2	Sergio Perez	Red Bull	+5.384
3	Fernando Alonso	Aston Martin	+26.305
4	George Russell	Mercedes	+33.229
5	Carlos Sainz	Ferrari	+42.511
6	Lewis Hamilton	Mercedes	+51.249
7	Charles Leclerc	Ferrari	+52.988
8	Pierre Gasly	Alpine Renault	+55.670
9	Esteban Ocon	Alpine Renault	+58.123
10	Kevin Magnussen	Haas	+1:02.945
11	Yuki Tsunoda	AlphaTauri	+1:04.309
12	Lance Stroll	Aston Martin	+1:04.754
13	Valtteri Bottas	Alfa Romeo	+1:11.637
14	Alexander Albon	Williams	+1:12.861
15	Nico Hülkenberg	Haas	+1:14.950
16	Zhou Guanyu	Alfa Romeo	+1:18.440
17	Lando Norris	McLaren	+1:27.717
18	Nyck de Vries	AlphaTauri	+1:28.949
19	Oscar Piastri	McLaren	+1 Lap
20	Logan Sargeant	Williams	+1 Lap
Pole	Position	Perez	1:26.841
Fast	est Lap	Verstappen	1:29.708



MONACO GRAND PRIX

Date	May 28	Race Distance	260.286 km
Circuit Length	3.337 km	Number of Laps	78



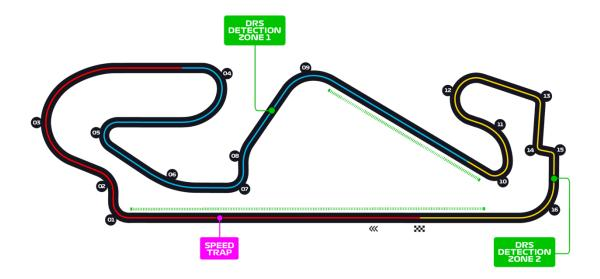
It was 1929 when racing engines first reverberated around the Principality, after cigarette manufacturer Antony Noghes decided to organize a race with his pals from the Automobile Club de Monaco. The race was part of the calendar in the first year of the Formula 1 World Championship in 1950 and hasn't been off it since 1955.

2023 MONACO GRAND PRIX RACE RESULTS

POS	DRIVER	TEAM	TIME/RETIRED
1	Max Verstappen	Red Bull	1:48:51.980
2	Fernando Alonso	Aston Martin	+27.921
3	Esteban Ocon	Alpine	+36.990
4	Lewis Hamilton	Mercedes	+39.062
5	George Russell	Mercedes	+56.284
6	Charles Leclerc	Ferrari	+1:01.890
7	Pierre Gasly	Alpine	+1:02.362
8	Carlos Sainz	Ferrari	+1:03.391
9	Lando Norris	McLaren	+1 Lap
10	Oscar Piastri	McLaren	+1 Lap
11	Valtteri Bottas	Alfa Romeo	+1 Lap
12	Nyck de Vries	AlphaTauri	+1 Lap
13	Zhou Guanyu	Alfa Romeo	+1 Lap
14	Alexander Albon	Williams	+1 Lap
15	Yuki Tsunoda	AlphaTauri	+2 Laps
16	Sergio Perez	Red Bull	+2 Laps
17	Nico Hülkenberg	Haas	+2 Laps
18	Logan Sargeant	Williams	+2 Laps
19	Kevin Magnussen	Haas	
RET	Lance Stroll	Aston Martin	
Pole	Position	Verstappen	1:11.365
Fast	est Lap	Hamilton	1:15.650

SPANISH GRAND PRIX

Date	Jun 04	Race Distance	308.424 km
Circuit Length	4.675 km	Number of Laps	66



The drivers love the Circuit de Barcelona-Catalunya, which is just as well, because they spend huge amounts of time pounding around it during winter testing. The track is a good mix of high- and low-speed corners, with the challenging Turn 3 right-hander a great chance to evaluate the balance of the car your team's designers have given you to fight with for the season. You don't need us to tell you that Barcelona is one of the world's great cities, even if we just sort of did. Food, culture, beaches - it's all there, making a Spanish Grand Prix holiday a properly attractive proposition.

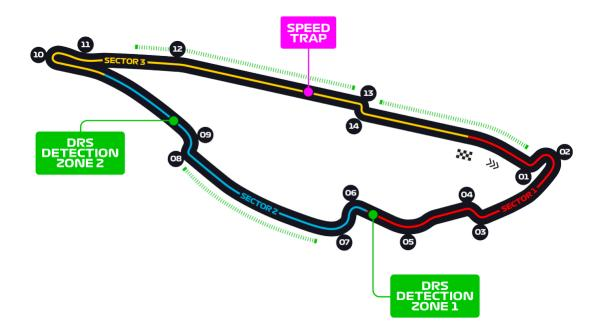
2023 SPANISH GRAND PRIX RACE RESULTS

POS	DRIVER	TEAM	TIME/RETIRED
1	Max Vertappen	Red Bull	1:27:57.940
2	Lewis Hamilton	Mercedes	+24.090
3	George Russell	Mercedes	+32.389
4	Sergio Perez	Red Bull	+35.812
5	Carlos Sainz	Ferrari	+45.698
6	Lance Stroll	Aston Martin	+1:03.320
7	Fernando Alonso	Aston Martin	+1:04.127
8	Esteban Ocon	Alpine	+1:09.242
9	Zhou Guznyu	Alfa Romeo	+1:11.878
10	Pierre Gasly	Alpine	+1:13.530
11	Charles Leclerc	Ferrari	+1:14.419
12	Yuki Tsunoda	AlphaTauri	+1:15.416
13	Oscar Piastri	McLaren	+1 Lap
14	Nyck de Vries	AlphaTauri	+1 Lap
15	Nico Hülkenberg	Haas	+1 Lap
16	Alexander Albon	Williams	+1 Lap
17	Lando Norris	McLaren	+1 Lap
18	Kevin Magnussen	Haas	+1 Lap
19	Valtteri Bottas	Alfa Romeo	+1 Lap
20	Logan Sargeant	Williams	+1 Lap
Pole	Position	Verstappen	1:12.272
Fast	est Lap	Verstappen	1:16.330



CANADIAN GRAND PRIX

Date	Jun 18	Race Distance	305.27 km
Circuit Length	4.361 km	Number of Laps	70



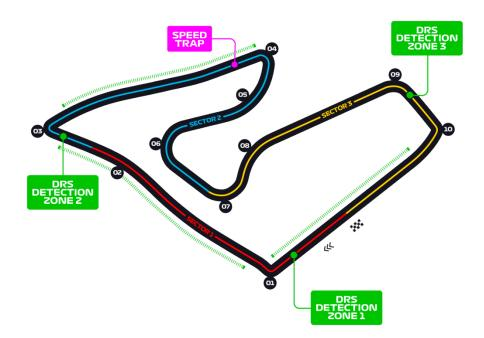
The Montrealer's really embrace their Grand Prix weekend, with the charming city turning into an F1-loving party town in the week leading up to the race. For the Grand Prix itself, the leafy setting makes the Circuit Gilles-Villeneuve one of Formula 1's most laidback venues.

2023 CANADIAN GRAND PRIX RACE RESULTS

POS	DRIVER	TEAM	TIME/RETIRED
1	Max Verstappen	Red Bull	1:33:58.348
2	Fernando Alonso	Aston Martin	+9.570
3	Lewis Hamilton	Mercedes	+14.168
4	Charles Leclerc	Ferrari	+18.648
5	Carlos Sainz	Ferrari	+21.540
6	Sergio Perez	Red Bull	+51.028
7	Alexander Albon	Williams	+1:00.813
8	Esteban Ocon	Alpine	+1:01.692
9	Lance Stroll	Aston Martin	+1:04.402
10	Valtteri Bottas	Alfa Romeo	+1:04.432
11	Oscar Piastri	McLaren	+1:05.101
12	Pierre Gasly	Alpine	+1:05.249
13	Lando Norris	McLaren	+1:08.363
14	Yuki Tsunoda	AlphaTauri	+1:13.423
15	Nico Hülkenberg	Haas	+1 Lap
16	Zhou Guanyu	Alfa Romeo	+1 Lap
17	Kevin Magnussen	Haas	+1 Lap
18	Nyck de Vries	AlphaTauri	+1 Lap
RET	George Russell	Mercedes	
RET	Logan Sargeant	Williams	
Pole	Position	Verstappen	1:25.858
Fast	est Lap	Perez	1:14.481

AUSTRIAN GRAND PRIX

Date	Jul 02	Race Distance	306.452 km
Circuit Length	4.318 km	Number of Laps	71



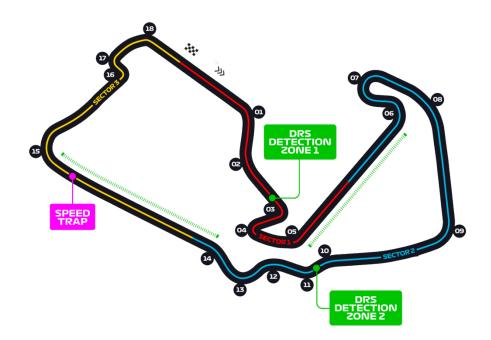
Race tracks don't come much more picturesque than the Red Bull Ring, set in an idyllic natural bowl in the Styrian mountains. That makes for a pleasant environment for a Grand Prix, while if you're after tourist attractions to visit after the race, look no further than the museum in Graz dedicated to the city's favorite son: Arnold Schwarzenegger.

2023 AUSTRIAN GRAND PRIX RACE RESULTS

POS	DRIVER	TEAM	TIME/RETIRED
1	Max Verstappen	Red Bull	1:25:33.607
2	Charles Leclerc	Ferrari	+5.155
3	Sergio Perez	Red Bull	+17.188
4	Lando Norris	McLaren	+26.327
5	Fernando Alonso	Aston Martin	+30.317
6	Carlos Sainz	Ferrari	+31.377
7	George Russell	Mercedes	+48.403
8	Lewis Hamilton	Mercedes	+49.196
9	Lance Stroll	Aston Martin	+59.043
10	Pierre Gasly	Alpine	+1:07.667
11	Alexander Albon	Williams	+1:19.767
12	Zhou Guanyu	Alfa Romeo	+1 Lap
13	Logan Sargeant	Williams	+1 Lap
14	Esteban Ocon	Alpine	+1 Lap
15	Valtteri Bottas	Alfa Romeo	+1 Lap
16	Oscar Piastri	McLaren	+1 Lap
17	Nyck de Vries	AlphaTauri	+1 Lap
18	Kevin Magnussen	Haas	+1 Lap
19	Yuki Tsunoda	AlphaTauri	+1 Lap
RET	Nico Hülkenberg	Haas	
Pole	Position	Verstappen	1:04.391
Fast	est Lap	Verstappen	1:07.012

BRITISH GRAND PRIX

Date	Jul 09	Race Distance	306.198 km
Circuit Length	5.891 km	Number of Laps	52



It's hard to stop the goose bumps from prickling as you walk around one of the great cathedrals of motorsport, while in terms of atmosphere, the British fans are always reliably raucous - this is the country that invented football (that's soccer, mind), after all.

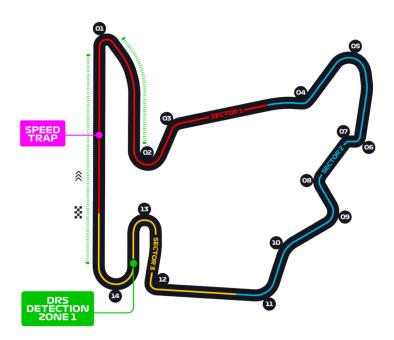
2023 BRITISH GRAND PRIX RACE RESULTS

POS	DRIVER	TEAM	TIME/RETIRED
1	Max Verstappen	Red Bull	1:25:16.938
2	Lando Norris	McLaren	+3.798
3	Lewis Hamilton	Mercedes	+6.783
4	Oscar Piastri	McLaren	+7.776
5	George Russell	Mercedes	+11.206
6	Sergio Perez	Red Bull	+12.882
7	Fernando Alonso	Aston Martin	+17.193
8	Alexander Albon	Williams	+17.878
9	Charles Leclerc	Ferrari	+18.689
10	Carlos Sainz	Ferrari	+19.448
11	Logan Sargeant	Williams	+23.632
12	Valtteri Bottas	Alfa Romeo	+25.830
13	Nico Hülkenberg	Haas	+26.663
14	Lance Stroll	Aston Martin	+27.483
15	Zhou Guanyu	Alfa Romeo	+29.820
16	Yuki Tsunoda	AlphaTauri	+31.225
17	Nyck de Vries	AlphaTauri	+33.128
18	Pierre Gasly	Aline	
RET	Kevin Magnussen	Haas	
RET	Esteban Ocon	Alpine	
Pole	Position	Verstappen	1:26.720
Fast	est Lap	Verstappen	1:30.275



HUNGARIAN GRAND PRIX

Date	Jul 23	Race Distance	306.63 km
Circuit Length	4.381 km	Number of Laps	70



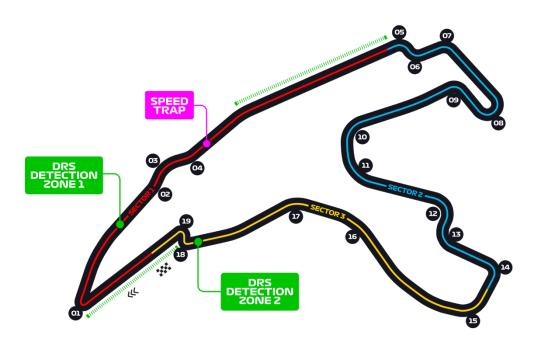
Work began on the Hungaroring in 1985, and the track was raceready just nine months later. The Hungarian government had originally considered reviving the old Nepliget park circuit in Budapest in a bid to host Formula 1 in the country, but in the end decided to create a purpose-built facility instead.

2023 HUNGARIAN GRAND PRIX RACE RESULTS

POS	DRIVER	TEAM	TIME/RETIRED
1	Max Verstappen	Red Bull	1:38:08.634
2	Lando Norris	McLaren	+33.731
3	Sergio Perez	Red Bull	+37.603
4	Lewis Hamilton	Mercedes	+39.134
5	Oscar Piastri	McLaren	+1:02.572
6	George Russell	Mercedes	+1:05.825
7	Charles Leclerc	Ferrari	+1:10.317
8	Carlos Sainz	Ferrari	+1:11.073
9	Fernando Alonso	Aston Martin	+1:15.709
10	Lance Stroll	Aston Martin	+1 Lap
11	Alexander Albon	Williams	+1 Lap
12	Valtteri Bottas	Alfa Romeo	+1 Lap
13	Daniel Ricciardo	AlphaTauri	+1 Lap
14	Nico Hülkenberg	Haas	+1 Lap
15	Yuki Tsunoda	AlphaTauri	+1 Lap
16	Zhou Guanyu	Alfa Romeo	+1 Lap
17	Kevin Magnussen	Haas	+1 Lap
18	Logan Sargeant	Williams	
RET	Esteban Ocon	Alpine	
RET	Pierre Gasly	Alpine	
Pole	Position	Hamilton	1:16.609
Fast	est Lap	Verstappen	1:20.504

BELGIAN GRAND PRIX

Date	Aug 28	Race Distance	308.052 km
Circuit Length	7.004 km	Number of Laps	44



Spa is among Formula 1 drivers' most loved tracks, with its mix of long straights and challenging fast corners allowing them to push their cars to the edge of their capabilities - if it's dry, that is. The size of the track and the nature of Belgian weather means it can sometimes be raining on one part of the track and dry on another, meaning grip can vary from one corner to the next. Keep an eye on the thrilling Eau Rouge, arguably the most famous sequence of corners in the world, as the drivers flick left, right, and then up the hill through Raidillon.



2023 BELGIAN GRAND PRIX RACE RESULTS

POS	DRIVER	TEAM	TIME/RETIRED
1	Max Verstappen	Red Bull	1:22:30.450
2	Sergio Perez	Red Bull	+22.305
3	Charles Leclerc	Ferrari	+32.259
4	Lewis Hamilton	Mercedes	+49.671
5	Fernando Alonso	Aston Martin	+56.184
6	George Russell	Mercedes	+1:03.101
7	Lando Norris	McLaren	+1:13.719
8	Esteban Ocon	Alpine	+1:14.719
9	Lance Stroll	Aston Martin	+1:19.340
10	Yuki Tsunoda	AlphaTauri	+1:20.221
11	Pierre Gasly	Alpine	+1:23.084
12	Valtteri Bottas	Alfa Romeo	+1:25.191
13	Zhou Guanyu	Alfa Romeo	+1:35.441
14	Alexander Albon	Williams	+1:36.184
15	Kevin Magnussen	Haas	+1:41.754
16	Daniel Ricciardo	AlphaTauri	+1:43.071
17	Logan Sargeant	Williams	+1:44.476
18	Nico Hülkenberg	Haas	+1:50.450
RET	Carlos Sainz	Ferrari	
RET	Oscar Piastri	McLaren	
Pole	Position	Leclerc	1:46.988
Fast	est Lap	Hamilton	1:47.305

DUTCH GRAND PRIX

Date	Aug 27	Race Distance	306.587 km
Circuit Length	4.259 km	Number of Laps	72



'Really quick', 'pretty insane', 'crazy' and 'old-school' were words used by the current crop of F1 drivers when asked to describe the Zandvoort track that many of them tackled in their junior category days. We'd also add 'undulating' to that list. The Zandvoort track swoops and flows through the sand dunes, creating a rollercoaster-like feel to the lap. And while the circuit was modernised in time for F1's most recent return - including increasing the banking angle at the famous Tarzan corner to an Indianapolis Motor Speedway-trumping 18 degrees - Zandvoort remains a proper, challenging drivers' track.



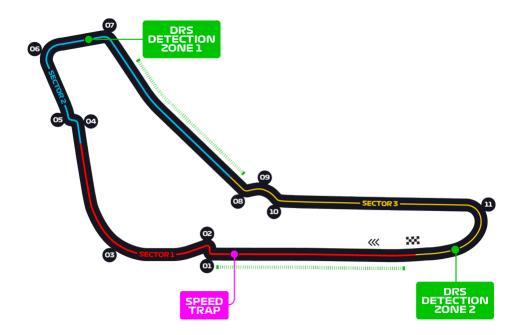
2023 DUTCH GRAND PRIX RACE RESULTS

POS	DRIVER	TEAM	TIME/RETIRED
1	Max Verstappen	Red Bull	2:24:04.411
2	Fernando Alonso	Aston Martin	+3.744
3	Pierre Gasly	Alpine	+7.058
4	Sergio Perez	Red Bull	+10.068
5	Carlos Sainz	Ferrari	+12.541
6	Lewis Hamilton	Mercedes	+13.209
7	Lando Norris	McLaren	+13.232
8	Alexander Albon	Williams	+15.155
9	Oscar Piastri	McLaren	+16.580
10	Esteban Ocon	Alpine	+18.346
11	Lance Stroll	Aston Martin	+20.087
12	Nico Hülkenberg	Haas	+20.840
13	Liam Lawson	AlphaTauri	+26.147
14	Valtteri Bottas	Alfa Romeo	+27.388
15	Yuki Tsunoda	AlphaTauri	+29.893
16	Kevin Magnussen	Haas	+31.410
17	George Russell	Mercedes	+55.754
RET	Zhou Guanyu	Alfa Romeo	
RET	Charles Leclerc	Ferrari	
RET	Logan Sargeant	Williams	
Pole	Position	Verstappen	1:10.567
Fast	est Lap	Alonso	1:13.837



ITALIAN GRAND PRIX

Date	Sep 03	Race Distance	306.72 km
Circuit Length	5.793 km	Number of Laps	53



Rapido! Formula 1's fastest ever lap was set at Monza - Williams driver Juan Pablo Montoya's 260.6km/h effort during practice for the 2004 Grand Prix - which should give you some idea of the nature of the track the locals call 'La Pista Magica'. Cars are on full throttle for 80% of the lap and hit their Vmax on the circuit's 1.1km start/finish straight. From there, they roar off into the historic park section, where a series of big stops into tight chicanes give the brakes a good workout.

2023 ITALIAN GRAND PRIX RACE RESULTS

POS	DRIVER	TEAM	TIME/RETIRED
1	Max Verstappen	Red Bull	1:13:41.143
2	Sergio Perez	Red Bull	+6.064
3	Carlos Sainz	Ferrari	+11.193
4	Charles Leclerc	Ferrari	+11.377
5	George Russell	Mercedes	+23.028
6	Lewis Hamilton	Mercedes	+42.679
7	Alexander Albon	Williams	+45.106
8	Lando Norris	McLaren	+45.449
9	Fernando Alonso	Aston Martin	+46.294
10	Valtteri Bottas	Alfa Romeo	+1:04.056
11	Liam Lawson	AlphaTauri	+1:10.638
12	Oscar Piastri	McLaren	+1:13.074
13	Logan Sargeant	Williams	+1:18.557
14	Zhou Guanyu	Alfa Romeo	+1:20.164
15	Pierre Gasly	Alpine	+1:22.510
16	Lance Stroll	Aston Martin	+1:27.266
17	Nico Hülkenberg	Haas	+1 Lap
18	Kevin Magnussen	Haas	+1 Lap
RET	Esteban Ocon	Alpine	
DNS	Yuki Tsunoda	AlphaTauri	
Pole	Position	Sainz	1:20.294
Fast	est Lap	Piastri	1:25.072

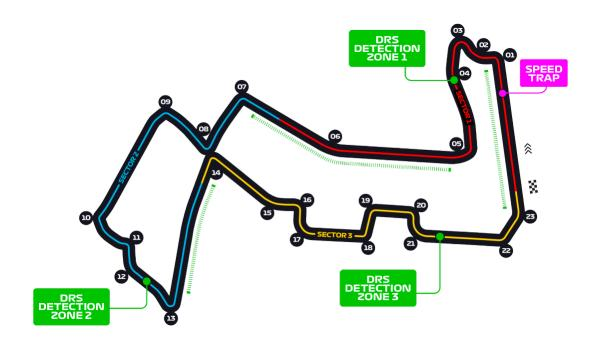


Austin 20-22 October

Formula 1 Lenovo

SINGAPORE GRAND PRIX

Date	Sep 17	Race Distance	61
Circuit Length	5.063 km	Number of Laps	308.706 km



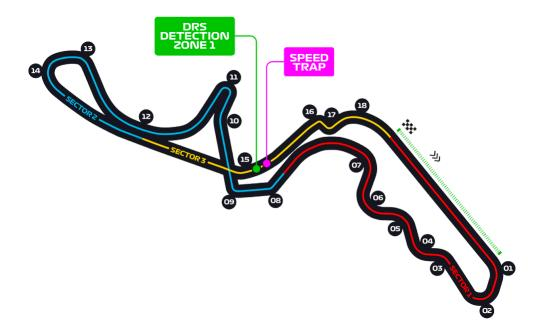
The 5.063km Marina Bay Circuit is one of the most physically demanding on the calendar, its bumpy street surface coupled with humid conditions giving the drivers plenty to think about. With 23 corners, they are working the wheel a lot, too, around the high-speed lap - the physical stress causing them to lose as much as 3kg over the course of a race. The circuit also boasts some of the most unique features of any track on the F1 calendar, including Turn 18, which sees the drivers pass underneath a grandstand.

2023 SINGAPORE GRAND PRIX RACE RESULTS

POS	DRIVER	TEAM	TIME/RETIRED
ı	Carlos Sainz	Ferrari	1:46:37.418
2	Lando Norris	McLaren	+0.812
3	Lewis Hamilton	Mercedes	+1.269
4	Charles Leclerc	Ferrari	+21.177
5	Max Verstappen	Red Bull	+21.441
6	Pierre Gasly	Alpine	+38.441
7	Oscar Piastri	McLaren	+41.479
8	Sergio Perez	Red Bull	+59.534
9	Liam Lawson	AlphaTauri	+1:05.918
10	Kevin Magnussen	Haas	+1:12.116
11	Alexander Albon	Williams	+1:13.417
12	Zhou Guanyu	Alfa Romeo	+1:23.649
13	Nico Hülkenberg	Haas	+1:26.201
14	Logan Sargeant	Williams	+1:26.889
15	Fernando Alonso	Aston Martin	+1:27603
16	George Russell	Mercedes	
RET	Valtteri Bottas	Alfa Romeo	
RET	Esteban Ocon	Alpine	
RET	Yuki Tsunoda	AlphaTauri	
WD	Lance Stroll	Aston Martin	Withdrew
Pole	Position	Sainz	1:30.984
Fast	est Lap	Hamilton	1:35.867

JAPANESE GRAND PRIX

Date	Sep 24	Race Distance	307.471 km
Circuit Length	5.807 km	Number of Laps	53



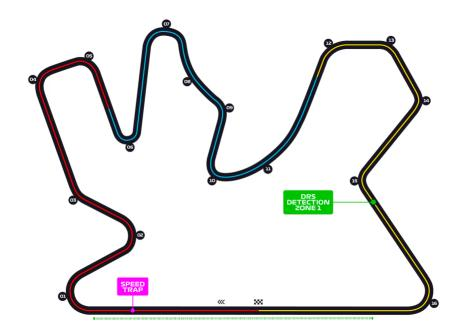
The high-speed track remains one of the ultimate driving challenges, with the snaking 'S' Curves, the two commitment-rewarding Degners and the white-knuckle ride of 130R all highlights in a series of highlights at what is one of F1's seminal tracks. And hey, it's got a crossover, which is always cool, right?

2023 JAPANESE GRAND PRIX RACE RESULTS

POS	DRIVER	TEAM	TIME/RETIRED
1	Max Verstappen	Red Bull	1:30:58.421
2	Lando Norris	McLaren	+19.387
3	Oscar Piastri	McLaren	+36.494
4	Charles Leclerc	Ferrari	+43.998
5	Lewis Hamilton	Mercedes	+49.376
6	Carlos Sainz	Ferrari	+50.221
7	George Russell	Mercedes	+57.659
8	Fernando Alonso	Aston Martin	+1:14.725
9	Esteban Ocon	Alpine	+1:19.678
10	Pierre Gasly	Alpine	+1:23.155
11	Liam Lawson	AlphaTauri	+1 Lap
12	Yuki Tsunoda	AlphaTauri	+1 Lap
13	Zhou Guznyu	Alfa Romeo	+1 Lap
14	Nico Hülkenberg	Haas	+1 Lap
15	Kevin Magnussen	Haas	+1 Lap
RET	Alexander Albon	Williams	
RET	Logan Sargeant	Williams	
RET	Lance Stroll	Aston Martin	
RET	Sergio Perez	Red Bull	
RET	Valtteri Bottas	Alfa Romeo	
Pole	Position	Verstappen	1:28.877
Fast	est Lap	Verstappen	1:34.183

QATAR GRAND PRIX

Date	Oct 08	Race Distance	308.611 km
Circuit Length	5.419 km	Number of Laps	57



Designed primarily with motorcycle racing in mind, the 5.4-kilometre Lusail International Circuit is a fast and flowing track, where mediumand high-speed corners predominate. Over one kilometer of the track's total length is made up of the main straight, which provides plenty of overtaking opportunities into Turn 1.



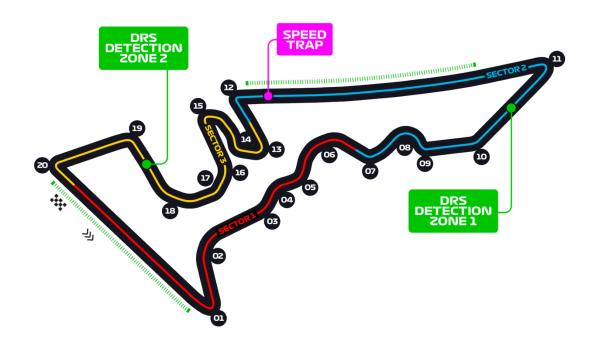
2023 QATAR GRAND PRIX RACE RESULTS

POS	DRIVER	TEAM	TIME/RETIRED
1	Max Verstappen	Red Bull	1:27:39.168
2	Oscar Piastri	McLaren	+4.833
3	Lando Norris	McLaren	+5.969
4	George Russell	Mercedes	+34.119
5	Charles Leclerc	Ferrari	+38.976
6	Fernando Alonso	Aston Martin	+49.032
7	Esteban Ocon	Alpine	+1:02.390
8	Valtteri Bottas	Alfa Romeo	+1:06.563
9	Zhou Guanyu	Alfa Romeo	+1:16.127
10	Sergio Perez	Red Bull	+1:20.181
11	Lance Stroll	Aston Martin	+1:21.652
12	Pierre Gasly	Alpine	+1:22.300
13	Alexander Albon	Williams	+1:31.014
14	Kevin Magnussen	Haas	+1 Lap
15	Yuki Tsunoda	AlphaTauri	+1 Lap
16	Nico Hülkenberg	Haas	+1 Lap
17	Liam Lawson	AlphaTauri	+1 Lap
RET	Logan Sargeant	Williams	
RET	Lewis Hamilton	Mercedes	
DNS	Carlos Sainz	Ferrari	
Pole	Position	Verstappen	1:23.778
Fast	est Lap	Verstappen	1:24.319



UNITED STATES GRAND PRIX

Date	Oct 22	Race Distance	308.405 km
Circuit Length	5.513 km	Number of Laps	56

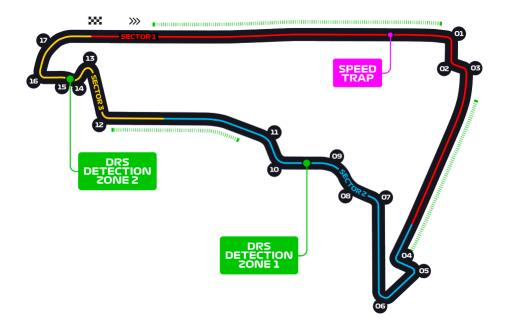


There's a reason Austin is often regarded as America's coolest city, with great food and a vibrant nightlife, all united under the banner of the city's unofficial slogan: 'Keep Austin Weird'. Then when racing starts, you'll be in attendance at one of the great modern racetracks. The uphill run into wide, wide Turn 1 - hey, everything's bigger in Texas, right? - has provided some fine overtaking action in the track's short life.



MEXICO CITY GRAND PRIX

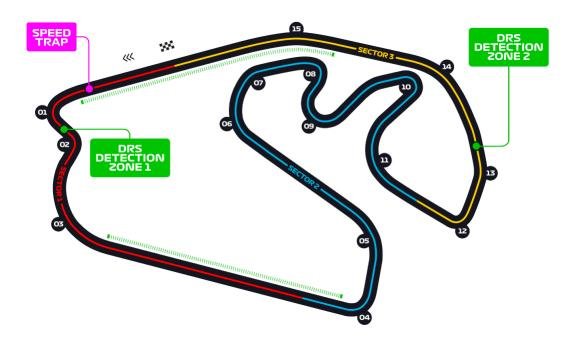
Date	Oct 29	Race Distance	305.354 km
Circuit Length	4.304 km	Number of Laps	71



The Autodromo Hermanos Rodriguez sits over 2km above sea level, making the 4.3km lap a breathless experience. The track still largely follows the outline of the original 1959 circuit, the main difference being that the spectacular - and spectacularly scary - Peralta corner is now bisected, with the circuit instead winding through the old Foro Sol baseball stadium, providing one F1's most unique vistas.

BRAZIL GRAND PRIX

Date	Nov 05	Race Distance	305.879 km
Circuit Length	4.309 km	Number of Laps	71

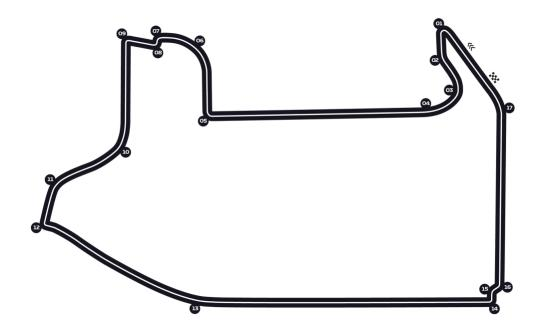


Like many pre-World War II tracks, Interlagos features banked corners, with the drivers beginning their lap on a sort of half oval - in fact, between 1957 and the track's return to the F1 calendar in 1990, Interlagos could be run as a giant oval. After wiggling through the Senna S and down to Turn 4, the drivers then go through a snaking in-field section with some challenging camber changes, before slinging back up the hill and through the banked final turn.



LAS VEGAS GRAND PRIX

Date	Nov 18	Race Distance	310.05 km
Circuit Length	6.201 km	Number of Laps	50

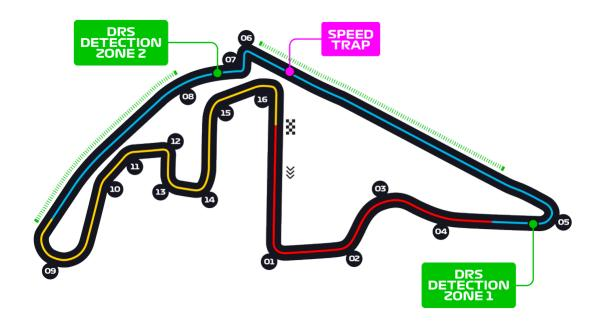


Located in the heart of Las Vegas, the new 6.2km, 17-turn street circuit winds its way past iconic locations like Caesars Palace, the Bellagio, and the Venetian. With average speeds expected to match Monza, otherwise known as F1's 'Temple of Speed', there promises to be plenty of action and overtaking.



ABU DHABI GRAND PRIX

Date	Nov 26	Race Distance	306.183 km
Circuit Length	5.281 km	Number of Laps	58



Yas Island was a blank canvas for developers to turn into a tourist attraction, and 11 years and \$40 billion later, they've nearly finished doing just that. Seven hotels, Ferrari's indoor theme park, a mall, a water park, a golf course, a beach, a concert arena and a nightclub, all framed by perfect Emirati weather. What more could you want?

FORMULA 1 TEAM INFORMATION



ORACLE RED BULL RACING



Chassis: RB19 First Team Entry: 1997

Power Unit: Red Bull Powertrains **World Championships:** 6

Team Chief: Christian Horner **Highest Race Finish:** 1 (x108)

Technical Chief: Pierre Waché **Pole Positions:** 95

Head of Comms: Kelly Brittain **Fastest Laps:** 94

+44 (0) 7732 800 629

Kelly.brittainaredbullracing.com

1 Max Verstappen





11 Sergio Perez





Date of Birth: 09/30/1997 **Date of Birth**: 01/26/1990

Country: Netherlands Country: Mexico

Podiums: 93 Podiums: 34

Points: 2444.5 **Points:** 1425

GPs Entered: 180 GPs Entered: 253

F1 Titles: 3 F1 Titles: N/A

Highest Race Finish: 1 (x49) Highest Race Finish: 1 (x6)

Highest Grid Position: 1 Highest Grid Position: 1



MERCEDES AMG PETRONAS F1 TEAM



Chassis: W14 First Team Entry: 1970

Power Unit: Mercedes World Championships: 8

Team Chief: Toto Wolff **Highest Race Finish:** 1 (x116)

Technical Chief: James Allison **Pole Positions:** 129


Comms Director: Bradley Lord **Fastest Laps:** 95

+44 7785 682 893

blordamercedesamgfl.com

44 Lewis Hamilton





63 George Russell





Date of Birth: 01/07/1985 **Date of Birth**: 02/15/1998

Country: United Kingdom **Country:** United Kingdom

Podiums: 196 Podiums: 10

Points: 4599.5 **Points:** 426

GPs Entered: 327 GPs Entered: 99

F1 Titles: 7 F1 Titles: N/A

Highest Race Finish: 1 (x103) Highest Race Finish: 1 (x1)

Highest Grid Position: 1 Highest Grid Position: 1



SCUDERIA FERRARI



Chassis: SF-23 First Team Entry: 1950

Power Unit: Ferrari World Championships: 16

Team Chief: Frédéric Vasseur **Highest Race Finish:** 1 (x244)

Technical Chief: Enrico Cardile / Pole Positions: 247

Head of Press: Silvia Frangipane **Fastest Laps:** 259

+39 3495 862 873

Silvia.Hoffer@ferrari.com

16 Charles Leclerc











Date of Birth: 10/16/1997 **Date of Birth:** 09/01/1994

Country: Monaco Country: Spain

Podiums: 27 Podiums: 17

Points: 1013 **Points:** 935.5

GPs Entered: 120 GPs Entered: 180

F1 Titles: N/A F1 Titles: N/A

Highest Race Finish: 1 (x5) Highest Race Finish: 1 (x2)

Highest Grid Position: 1 Highest Grid Position: 1



ASTON MARTIN ARAMCO COGNIZANT F1 TEAM



Chassis: AMR23 First Team Entry: 2018

Power Unit: Mercedes World Championships: N/A

Team Chief: Mike Krack **Highest Race Finish:** 1 (x1)

Technical Chief: Dan Fallows **Pole Positions:** 1

Comms Director: Adrian Atkinson Fastest Laps: 1

+44 7818 562 967

Adrian.atkinson@astonmartinfl.com

14 Fernando Alonso











Date of Birth: 07/29/1981 **Date of Birth**: 10/29/1988

Country: Spain Country: Canada

Podiums: 105 Podiums: 3

Points: 2244 Points: 241

GPs Entered: 375 GPs Entered: 138

F1 Titles: 2 F1 Titles: N/A

Highest Race Finish: 1 (x32) Highest Race Finish: 3 (x3)

Highest Grid Position: 1 Highest Grid Position: 1



MCLAREN F1 TEAM



Chassis: MCL60 First Team Entry: 1966

Power Unit: Mercedes World Championships: 8

Team Chief: Andrea Stella **Highest Race Finish:** 1 (x183)

Technical Chief: Peter Prodromou/
Neil Houldey Pole Positions: 157

Director of Comms: Sophie Ogg **Fastest Laps:** 163

+44 7787 250 393

Sophie.oggamclaren.com

4 Lando Norris





81 Oscar Piastri





Date of Birth: 11/13/1999 **Date of Birth:** 04/06/2001

Country: United Kingdom Country: Australia

Podiums: 11 Podiums: 2

Points: 564 Points: 83

GPs Entered: 99 GPs Entered: 17

F1 Titles: N/A F1 Titles: N/A

Highest Race Finish: 2 (x5) Highest Race Finish: 2 (x1)

Highest Grid Position: 1 Highest Grid Position: 2



BWT ALPINE F1 TEAM



Chassis: A523 First Team Entry: 1986

Power Unit: Renault World Championships: 2

Team Chief: Bruno Famin **Highest Race Finish:** 1 (x21)

Technical Chief: Matt Harman **Pole Positions**: 20

Head of Comms: Mario Almeda **Fastest Laps:** 15

+44 7423 483 430

Mario.almeida@uk.alpineracing.com

10 Pierre Gasly





31 Esteban Ocon





Date of Birth: 02/07/1996 **Date of Birth**: 09/17/1996

Country: France Country: France

Podiums: 4 Podiums: 3

Points: 378 Points: 408

GPs Entered: 125 GPs Entered: 128

F1 Titles: N/A F1 Titles: N/A

Highest Race Finish: 1(x1) Highest Race Finish: 1(x1)

Highest Grid Position: 2 Highest Grid Position: 3



WILLIAMS RACING

WILLIAMS RACING

Chassis: FW45 **First Team Entry:** 1978

Power Unit: Mercedes **World Championships:** 9

Team Chief: James Vowles **Highest Race Finish:** 1 (x114)

Technical Chief: TBC Pole Positions: 128

Head of Comms: Rebecca Banks **Fastest Laps:** 133

+44 7736 675 123

Rebecca.banksawilliamsfl.com

23 Alexander Albon





2 Logan Sargeant





Date of Birth: 03/23/1996 **Date of Birth**: 12/31/2000

Country: Thailand Country: United States

Podiums: 2 Podiums: N/A

Points: 224 Points: 0

GPs Entered: 76 GPs Entered: 17

F1 Titles: N/A F1 Titles: N/A

Highest Race Finish: 3 (x2) Highest Race Finish: 11 (x1)

Highest Grid Position: 4 Highest Grid Position: 10



ALFA ROMEO F1 TEAM STAKE





Chassis: C43 First Team Entry: 1993

Power Unit: Ferrari World Championships: N/A

Alessandro Team Chief: Highest Race Finish: 1 (x1) Alumni Bravi

Technical Chief: Pole Positions: James Key l

7 Comms Mgr.: Will Ponissi Fastest Laps:

+41 79 591 57 85

William.Ponissiasauber-group.com

77 Valtteri Bottas











Date of Birth: Date of Birth: 08/28/1989 05/30/1999

Country: Finland Country: China

Podiums: 67 Podiums: N/A

Points: 1797 Points: 12

GPs Entered: 217 **GPs Entered:** 39

F1 Titles: N/A F1 Titles: N/A

Highest Race Finish: Highest Race Finish: 1 (x10) 8 (x1)

Highest Grid Position: ı Highest Grid Position: 5



MONEYGRAM HAAS F1 TEAM



Chassis: VF-23 First Team Entry: 2016

Power Unit: Ferrari World Championships: N/A

Team Chief: Guenther Steiner **Highest Race Finish:** 4 (x1)

Technical Chief: Simone Resta **Pole Positions:** 1

Head of Comms: Stuart Morrison **Fastest Laps:** 2

+44 7779 773466

smorrison@haasflteam.com

20 Kevin Magnussen





27 Nico Hülkenberg





Date of Birth: 10/05/1992 **Date of Birth**: 08/19/1987

Country: Denmark Country: Germany

Podiums: 1 Podiums: N/A

Points: 186 Points: 530

GPs Entered: 159 GPs Entered: 201

F1 Titles: N/A F1 Titles: N/A

Highest Race Finish: 2 (x1) Highest Race Finish: 4 (x3)

Highest Grid Position: 4 Highest Grid Position: 1



SCUDERIA ALPHATAURI



Chassis: AT04 First Team Entry: 1985

Power Unit: Honda RBPT World
Championships: N/A

Team Chief: Franz Tost **Highest Race Finish**: 1 (x2)

Technical Chief: Jody Egginton **Pole Positions:** 1

Head of Comms: Fabiana Valenti **Fastest Laps**: 2

+39 335 7113 694

Fabiana.valenti@scuderiaalphatauri.com

22 Yuki Tsunoda





3 Daniel Ricciardo





Date of Birth: 05/11/2000 **Date of Birth:** 01/07/1989

Country: Japan Country: Australia

Podiums: N/A Podiums: 32

Points: 47 Points: 1311

GPs Entered: 61 GPs Entered: 234

F1 Titles: N/A F1 Titles: N/A

Highest Race Finish: 4 (x1) Highest Race Finish: 1 (x8)

Highest Grid Position: 7 Highest Grid Position: 1





(C) 2023 FORMULA ONE WORLD CHAMPIONSHIP LIMITED, A FORMULA 1 COMPANY. THE F1 FORMULA 1 LOGO, F1 LOGO, FORMULA 1, F1, F1A FORMULA ONE WORLD CHAMPIONSHIP, GRAND PRIX, FORMULA 1 UNITED STATES GRAND PRIX, AND RELATED MARKS ARE TRADEMARKS OF FORMULA ONE LICENSING BV, A FORMULA 1 COMPANY. THE F1A LOGO IS A TRADEMARK OF THE FEDERATION INTERNATIONALE DE l'AUTOMOBILE. ALL RIGHTS RESERVED.