

2018 HUNGARIAN GRAND PRIX

26 - 29 July

From The FIA Formula One Race Director

Document 18

Date

28 July 2018

Time 08:00

Title Revised Event Notes

All Teams, All Officials

Description Event Notes

Enclosed 2018_07_26_HUNGARIAN_GP_EVENT_NOTES_V2.pdf

Charlie Whiting

To

The FIA Formula One Race Director



2018 HUNGARIAN GRAND PRIX

26-29 JULY 2018

From The FIA Formula One Race Director **Document** 18

To Formula One Team Managers Date 28 July 2018

Time 08.00

EVENT NOTES V2

28 July 2018

1) Issues arising from the German Grand Prix

2) Changes to the circuit

- 2.1 The grip of the inner part of the pit lane has been significantly improved.
- 2.2 A new debris fence has been installed on the right between turns 3 and 4.
- 2.3 At the end of the double kerb on the exit of turn 4 there is now a flatter and more even route back onto the track should any driver go completely to the right of the kerb.

3) Pit lane map

- 3.1 Safety Car lines.
- 3.2 The location of the pit entry and the pit exit.
- **3.3** Designated garage areas.
- **3.4** Safety Car position for first lap and rest of race.
- **3.5** Blue flag marshal at the pit exit.
- 3.6 Track light panels displaying pit entry status.

4) Pirelli Event Preview

4.1 With reference to Article 24.4(a) of the Sporting Regulations see the attached document provided by the official tyre supplier.

5) Weighing and weighing platform

5.1 Between 11.00 and 15.00 on Thursday, and by prior arrangement with Jo Bauer, the weighing platform will be available for teams to use for private deflection checks.

- The weighing platform will be available for general checks at the following times, however, no more than 10 team personnel may be present during any visit. Each visit should last no more than 10 minutes unless no other team is waiting in the pit lane:
 - a) From 15.00 on Thursday until 14.30 on Saturday (between 13.00 and 14.30 each visit will be restricted to five minutes).
 - b) From when the cars are returned to the teams after qualifying until 19.30 on Saturday.
 - c) From 10.00 until 14.00 on Sunday.

Any team found to be abusing the time limits set out above, which we will be enforced by FIA security personnel and our own CCTV, will not be permitted to use the weighbridge again during the Event.

Lastly, cars should not be pushed to the weighing platform whilst any support race cars or personnel are in the pit lane.

6) Spectator pit walk on Thursday afternoon

6.1 As a large number of spectators are expected at the circuit on Thursday afternoon (16.00-18.00), a lot of whom will be in the pit lane, please ensure any cars being pushed to the weighing area during this time are kept behind the barriers the organiser intends to erect at the edge of the fast lane.

7) Red zones for photographers in the pit lane during practice sessions

7.1 See the attached drawing.

8) <u>Practice starts</u>

- 8.1 Practice starts may only be carried out at the pit exit on the right hand side and, for the avoidance of doubt, this includes any time the pit exit is open for the race.
- **8.2** For reasons of safety and sporting equity, cars may not stop in the fast lane of the pits at any time the pit exit is open without a justifiable reason (a practice start is not considered a justifiable reason).

9) Lines or bollards at the pit entry and pit exit

- 9.1 In accordance with Chapter 4 (Section 5) of Appendix L to the ISC drivers must keep to the right of the white line at the pit exit when leaving the pits, no part of any car leaving the pits may cross this line.
- **9.2** For safety reasons drivers must stay to the right of the bollard at the pit entry when entering the pits.
- 9.3 The dotted white line across the pit exit is the track edge.

10) Observing yellow flags during free practice and qualifying

10.1 Double waved: Any driver passing through a double waved yellow marshalling sector must reduce speed significantly and be prepared to change direction or stop. In order for the stewards to be satisfied that any such driver has complied with these requirements it must be clear that he has not attempted to set a meaningful lap time, for practical purposes this means the driver should abandon the lap (this does not necessarily mean he has to pit as the track could well be clear the following lap).

10.2 Single waved: Drivers should reduce their speed and be prepared to change direction. It must be clear that a driver has reduced speed and, in order for this to be clear, a driver would be expected to have braked earlier and/or discernibly reduced speed in the relevant marshalling sector.

Drivers should not overtake any car in a single waved yellow marshalling sector unless it is clear that a car is slowing with a completely obvious problem, e.g. obvious accident damage or a deflated tyre.

11) Track light panels

11.1 The FIA light panels have been installed in the positions shown on the circuit map. In accordance with Appendix H to the ISC the light signals have the same meaning as flag signals.

12) Drivers leaving their pit stop position in the pit lane

- 12.1 For safety reasons, no car should be driven from its pit stop position at any time unless:
 - a) It has first been driven into the pit stop position having just entered the pit lane from the track, and ;
 - b) It is then driven immediately back onto the track from the pit stop position.

13) Fire extinguishers around the circuit

13.1 Indicated by small white boards with a red letter "F".

14) Places to remove cars from the track

14.1 Indicated by fluorescent orange panels on the walls or guardrails. If a driver has a choice where to stop it would be best to do so on the right hand side of the track, cars may then be recovered more easily and brought back to the pits.

15) Support races and pit walks

15.1 Teams are asked to keep their barriers no more than three metres from the garages during all support race practice sessions and races in addition to all pit walks.

16) In laps and reconnaissance laps

16.1 In order to ensure that cars are not driven unnecessarily slowly on in laps during and after the end of qualifying or during reconnaissance laps when the pit exit is opened for the race, drivers must stay below the maximum time set by the FIA between the Safety Car lines shown on the pit lane map.

You will be informed of the maximum time after the first day of practice.

17) Post qualifying parc fermé

17.1 The cameras should be installed and operated in the same way as usual.

18) Operational personnel curfew

18.1 Boards warning anyone attempting to enter the paddock that the curfew is in operation will be placed immediately before the entry turnstiles at the appropriate times.

19) Removing cars from the grid

19.1 One of two gates in front of grid positions 4 and 18. As the pit lane itself is lower than before there is now a small ramp down from the track which may result in cars grounding when pushed off the grid. It is therefore important that someone from your team is present, close to the gate nearest your grid positions, to assist marshals if a car has to be pushed off the grid after the start of the formation lap or after the start of the race.

20) Car number light panels for the start

20.1 On the driver's right.

21) Track light panels displaying pit entry status

- 21.1 The light panels indicated on the pit lane map will display a flashing yellow arrow if cars are required to use the pit lane once the Safety Car has been deployed during the race.
- 21.2 The light panels indicated on the pit lane map will display a flashing red cross if the pit lane is closed at any point during the race.

22) Lapping during the race

22.1 The ISC requires drivers who are caught by another car about to lap him to allow the faster driver past at the first available opportunity. The F1 Marshalling System has been developed in order to ensure that the point at which a driver is shown blue flags is consistent, rather than trusting the ability of marshals to identify situations that require blue flags.

As it was at the end of last season the system will be set to give a pre-warning when the faster car is within 3.0s of the car about to be lapped, this should be used by the team of the slower car to warn their driver he is soon going to be lapped and that allowing the faster car through should be considered a priority. When the faster car is within 1.2s of the car about to be lapped blue flags will be shown to the slower car (in addition to blue light panels, blue cockpit lights and a message on the timing monitors) and the driver must allow the following driver to overtake at the first available opportunity.

It should be noted that the aim of using F1MS is ensure consistent application of the rules, additional instructions may also be given by race control when necessary.

23) Rolling starts

23.1 If a rolling start procedure is used as set out in Article 39.16 the race will be deemed to have started when the leading car crosses the Line after the safety car has returned to the pits.

For the avoidance of doubt, and with the exception of the permission given in Article 39.16, no driver may overtake until he reaches the Line, unless a car slows with an obvious problem.

24) Post race parc fermé

24.1 All cars must enter the pit lane and proceed directly to the weighing area.

Any other business

Charlie Whiting

FIA Formula One Race Director



Global Tyre Partner

Grand Prix of Hungary 27-29/07/2018 (18R12BUD)

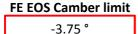
Compound	FL	FR	RL	RR
MEDIUM	M60	M62	M70	M72
SOFT	S60	S62	S70	S72
ULTRASOFT	U60	U62	U70	U72
INTERMEDIATE BASE	137	138	139	140
WET BASE	R37	R38	R39	R40

Mandatory race tyres				
MEDIUM				
SOFT				

Q3 tyre ULTRASOFT

MINIMUM STARTING PRESSURE, BLISTERING SENSITIVITY, CAMBER LIMIT

	Front (psi)	Rear (psi)
Slicks	19.0	18.0
Intermediate	18.0	17.0
Wet	17.0	16.0



RE EOS Camber limit

-2.00°

FE Blistering sensitivity

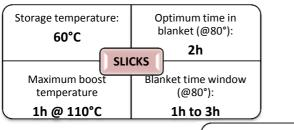
Medium

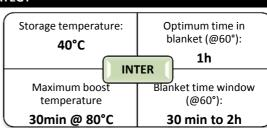


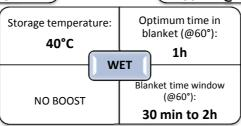
RE Blistering sensitivity

Low

TYRE HEATING STRATEGY







GENERAL NOTES

Teams are kindly reminded that the following parameters will be subjected to FIA checks during the event:

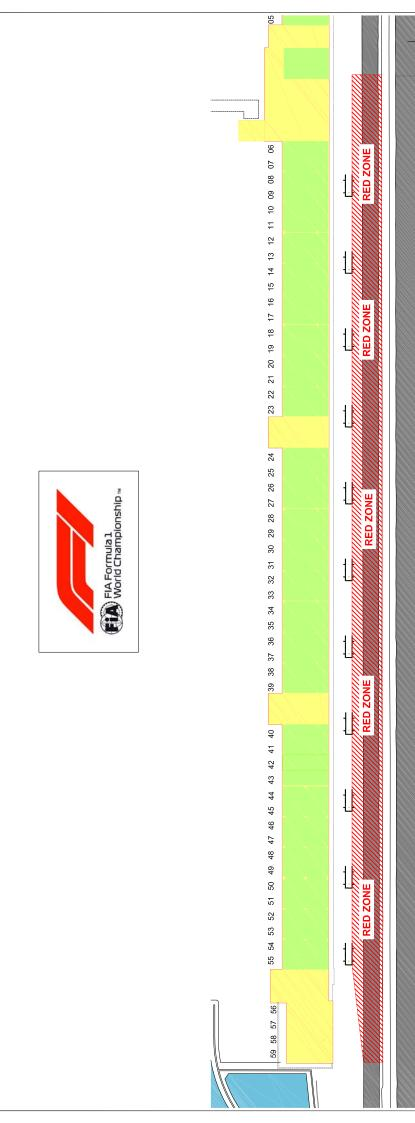
- Starting pressure.
- Camber at maximum speed.
- Maximum blanket temperature.
- Tyre swapping.

Tyre Notes

- Not permitted to switch tyres from their originally allocated position.
- Do not subject tyres to large deformation or heavy impact.
- \bullet Do not leave fitted tyres exposed at an air temperature lower than 15°C and/or any UV emission.
- Revised prescriptions could be issued during the race weekend in accordance with TD/007-16.

Storage Temp°C is the recommended temperature the tyre can stay in blankets without time limit. All temperature limits apply to the actual tyre surface temperature, measured with the IR gun detailed in TD029-15.

SIDEWALLS HEATING CLARIFICATION (ALL PRODUCTS): you are allowed to apply a max. temperature of 100 °C for max. 1 hr to the sidewalls as long as the max. temp/time at any part of the tread is the one described in the corresponding section above.



PHOTOGRAPHERS EXCLUSION RED ZONE

FORMULA 1 MAGYAR NAGYDÍJ 2018 - Budapest / Hungary



FORMULA 1 ROLEX MAGYAR NAGYDÍJ 2018 - Budapest

Circuit Map

